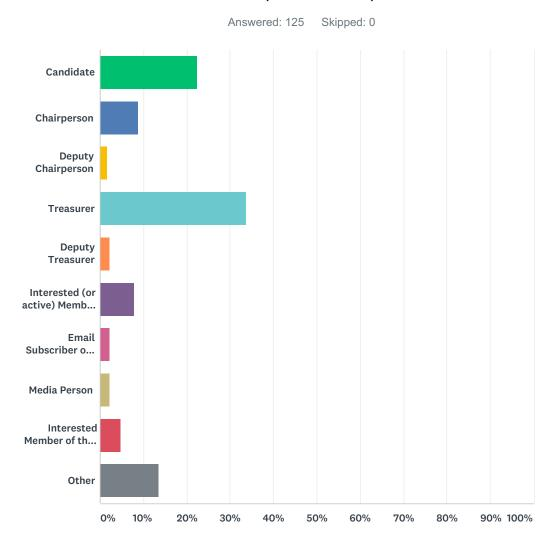
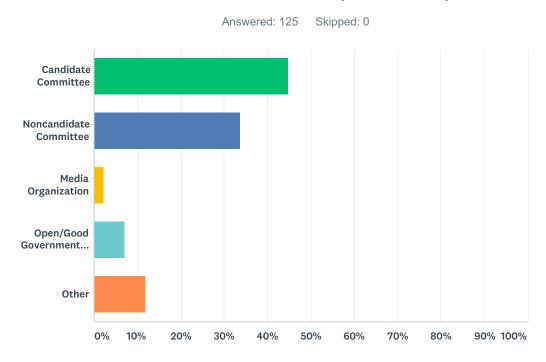
Q1 SELECT THE BEST DESCRIPTION OF YOUR RELATIONSHIP WITH THE COMMISSION BY ANSWERING THIS QUESTION: "I AM A..." (check one)



ANSWER CHOICES	RESPONS	SES
Candidate	22.40%	28
Chairperson	8.80%	11
Deputy Chairperson	1.60%	2
Treasurer	33.60%	42
Deputy Treasurer	2.40%	3
Interested (or active) Member of a Candidate or Noncandidate Committee but not listed on the Organizational Report	8.00%	10
Email Subscriber or Follower on Social Media	2.40%	3
Media Person	2.40%	3
Interested Member of the Public	4.80%	6
Other	13.60%	17

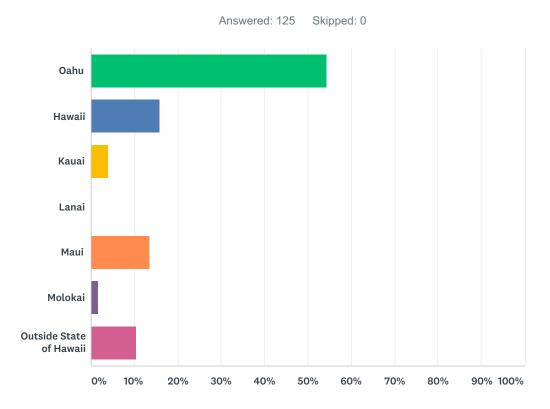
TOTAL 125

Q2 I BELONG TO A: (check one)



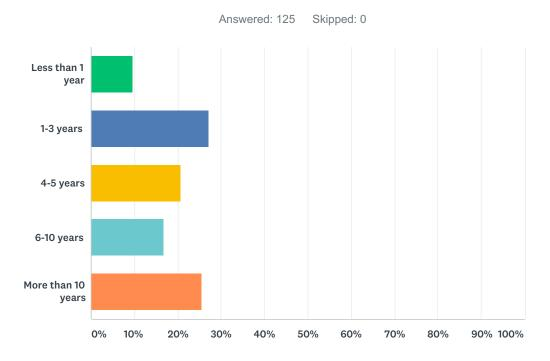
ANSWER CHOICES	RESPONSES	
Candidate Committee	44.80%	56
Noncandidate Committee	33.60%	42
Media Organization	2.40%	3
Open/Good Government Group	7.20%	9
Other	12.00%	15
TOTAL		125

Q3 I AM FROM (i.e., address): (check one)



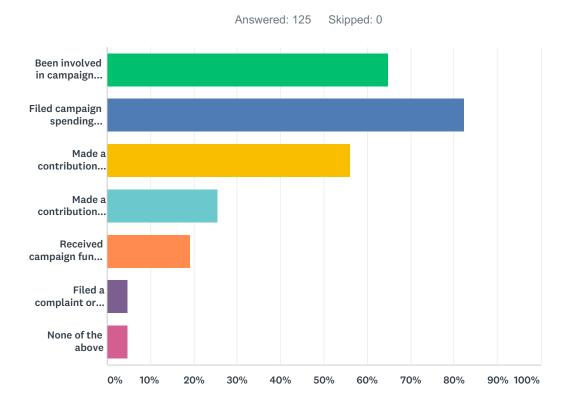
ANSWER CHOICES	RESPONSES	
Oahu	54.40%	68
Hawaii	16.00%	20
Kauai	4.00%	5
Lanai	0.00%	0
Maui	13.60%	17
Molokai	1.60%	2
Outside State of Hawaii	10.40%	13
TOTAL		125

Q4 I HAVE HAD A RELATIONSHIP WITH THE COMMISSION FOR: (check one)



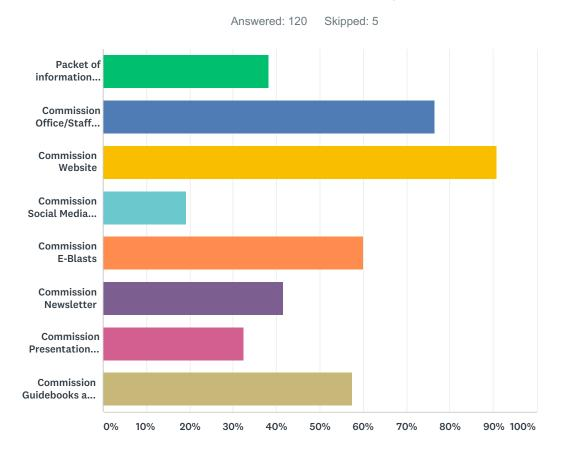
ANSWER CHOICES	RESPONSES	
Less than 1 year	9.60%	12
1-3 years	27.20%	34
4-5 years	20.80%	26
6-10 years	16.80%	21
More than 10 years	25.60%	32
TOTAL		125

Q5 I HAVE DONE THE FOLLOWING: (check all that apply)



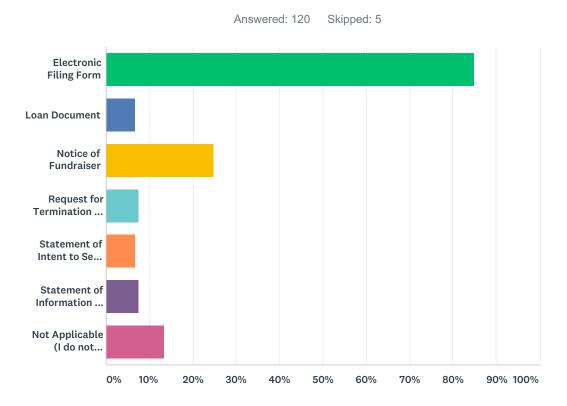
ANSWER CHOICES	RESPONSES	
Been involved in campaign activities (i.e., sign-waving, door-to-door, phone bank, fundraising, etc.)	64.80%	81
Filed campaign spending reports electronically	82.40%	103
Made a contribution or loan to a candidate committee	56.00%	70
Made a contribution to a noncandidate committee	25.60%	32
Received campaign funds for a product/service provided to a candidate or noncandidate committee	19.20%	24
Filed a complaint or requested that the Commission investigate a campaign finance violation	4.80%	6
None of the above	4.80%	6
Total Respondents: 125		

Q6 I HAVE OBTAINED INFORMATION FROM THE COMMISSION FROM THE FOLLOWING SOURCES: (check all that apply)



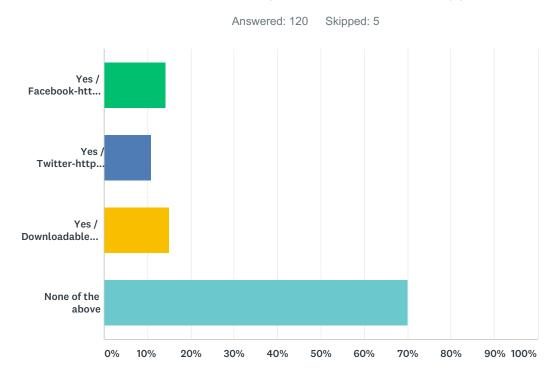
ANSWER CHOICES	RESPONSES	
Packet of information received upon filing as a candidate with the Office of Elections or County Clerk's Office	38.33%	46
Commission Office/Staff (phone calls or office visits)	76.67%	92
Commission Website	90.83%	109
Commission Social Media Site (i.e., Facebook, Twitter)	19.17%	23
Commission E-Blasts	60.00%	72
Commission Newsletter	41.67%	50
Commission Presentation or Training Class	32.50%	39
Commission Guidebooks and Manuals	57.50%	69
Total Respondents: 120		

Q7 I HAVE USED eSIGN TO SUBMIT THE FOLLOWING FORMS TO THE COMMISSION (check all that apply):



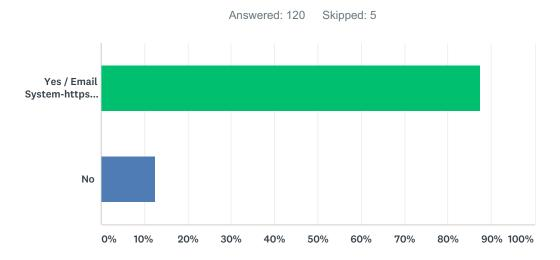
ANSWER CHOICES	RESPONSES	
Electronic Filing Form	85.00%	102
Loan Document	6.67%	8
Notice of Fundraiser	25.00%	30
Request for Termination of Registration	7.50%	9
Statement of Intent to Seek Public Funds	6.67%	8
Statement of Information for Electroneering Communications	7.50%	9
Not Applicable (I do not belong to a Candidate or Noncandidate Committee)	13.33%	16
Total Respondents: 120		

Q8 I HAVE "LIKED" THE COMMISSION'S FACEBOOK PAGE, FOLLOWED ITS TWITTER PAGE AND/OR DOWNLOADED ITS CALENDAR: (check all that apply)



ANSWER CHOICES	RESPONSES	
Yes / Facebook-http://www.facebook.com/hicsc	14.17%	17
Yes / Twitter-http://www.twitter.com/hicsc	10.83%	13
Yes / Downloadable Calendar-http://ags.hawaii.gov/campaign/commission-calendar	15.00%	18
None of the above	70.00%	84
Total Respondents: 120		

Q9 I AM AN EMAIL SUBSCRIBER AND RECEIVE E-BLASTS FROM THE COMMISSION: (check one)

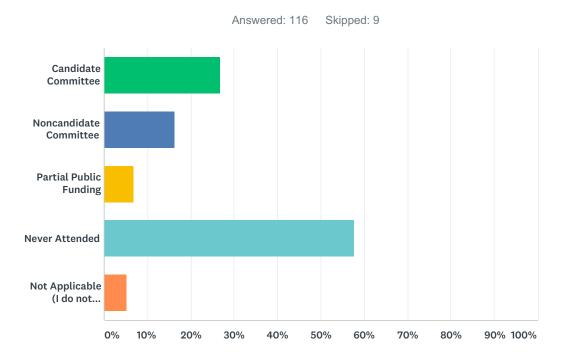


ANSWER CHOICES	RESPONSES	
Yes / Email System-https://csc.hawaii.gov/CSCEmail/Public_Report/PublicSubscribe.php	87.50%	105
No	12.50%	15
TOTAL		120

Q10 LET US KNOW IF YOU HAVE ANY SUGGESTIONS ON HOW THE COMMISSION CAN BETTER ENGAGE OR COMMUNICATE WITH YOU: (Field limited to 250 characters)

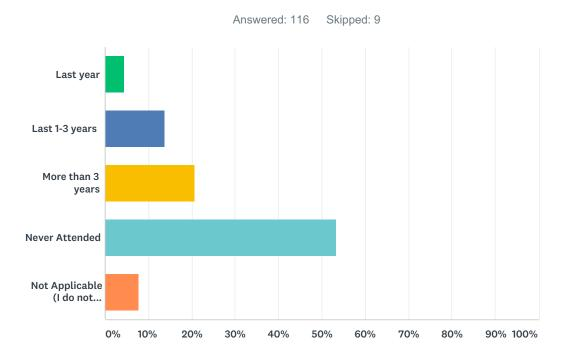
Answered: 32 Skipped: 93

Q11 I HAVE ATTENDED THE FOLLOWING TRAINING CLASSES HELD BY THE COMMISSION: (check all that apply)



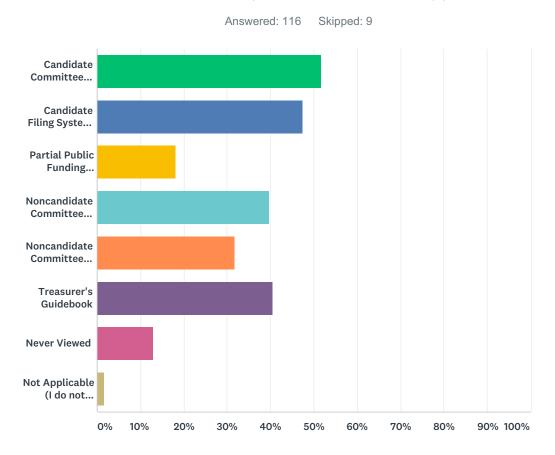
ANSWER CHOICES	RESPONSES	
Candidate Committee	26.72%	31
Noncandidate Committee	16.38%	19
Partial Public Funding	6.90%	8
Never Attended	57.76%	67
Not Applicable (I do not belong to a Candidate or Noncandidate Committee)	5.17%	6
Total Respondents: 116		

Q12 WHEN DID YOU LAST ATTEND A TRAINING CLASS: (check one)



ANSWER CHOICES	RESPONSES	
Last year	4.31%	5
Last 1-3 years	13.79%	16
More than 3 years	20.69%	24
Never Attended	53.45%	62
Not Applicable (I do not belong to a Candidate or Noncandidate Committee)	7.76%	9
TOTAL		116

Q13 I HAVE ACCESSED AND VIEWED THE FOLLOWING GUIDEBOOKS AND/OR MANUALS ON THE COMMISSION'S WEBSITE: (check all that apply)

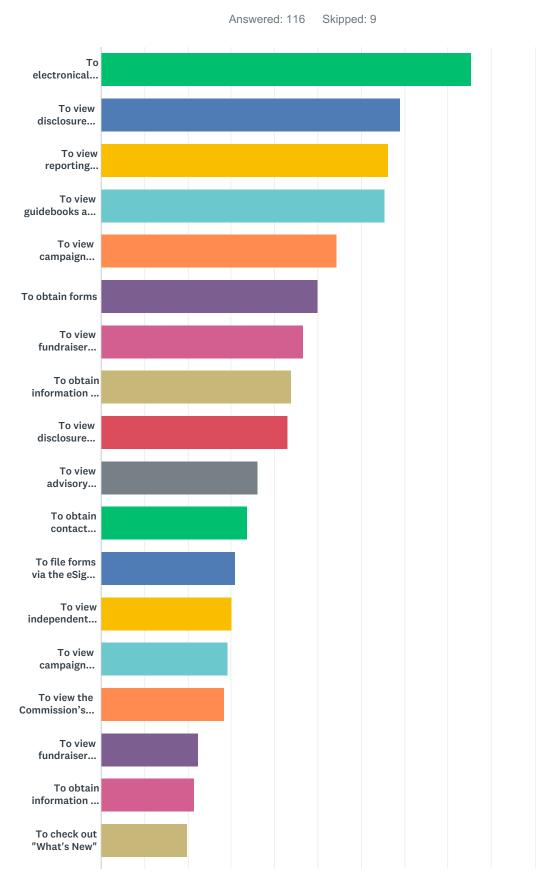


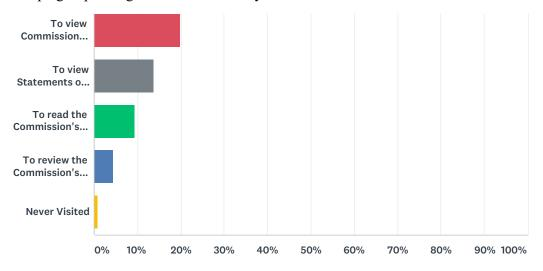
ANSWER CHOICES	RESPONSES	
Candidate Committee Guidebook	51.72%	60
Candidate Filing System Manual	47.41%	55
Partial Public Funding Guidebook	18.10%	21
Noncandidate Committee Guidebook	39.66%	46
Noncandidate Committee Filing System Manual	31.90%	37
Treasurer's Guidebook	40.52%	47
Never Viewed	12.93%	15
Not Applicable (I do not belong to a Candidate or Noncandidate Committee)	1.72%	2
Total Respondents: 116		

Q14 PLEASE IDENTIFY ANY COMMISSION TRAINING CLASS, GUIDEBOOK/MANUAL OR OTHER RESOURCE WHICH YOU HAVE FOUND HELPFUL AND TELL US WHY? (Field limited to 250 characters)

Answered: 25 Skipped: 100

Q15 I HAVE VISITED THE COMMISSION'S WEBSITE FOR THE FOLLOWING REASONS: (check all that apply)

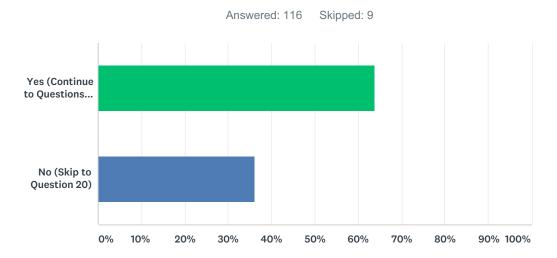




ANSWER CHOICES	RESPONSES	
To electronically file disclosure reports	85.34%	99
To view disclosure reports filed by candidate committees	68.97%	80
To view reporting schedules	66.38%	77
To view guidebooks and manuals	65.52%	76
To view campaign finance laws and rules	54.31%	63
To obtain forms	50.00%	58
To view fundraiser notices filed by candidate committees	46.55%	54
To obtain information on contribution limits	43.97%	51
To view disclosure reports filed by noncandidate committees	43.10%	50
To view advisory opinions	36.21%	42
To obtain contact information for the Commission	33.62%	39
To file forms via the eSign tool	31.03%	36
To view independent expenditure committee (Super PAC) information	30.17%	35
To view campaign finance statistics from past elections	29.31%	34
To view the Commission's newsletters	28.45%	33
To view fundraiser notices filed by noncandidate committees	22.41%	26
To obtain information on public funding	21.55%	25
To check out "What's New"	19.83%	23
To view Commission meeting agendas and/or minutes	19.83%	23
To view Statements of Electioneering Communications	13.79%	16
To read the Commission's Annual Reports	9.48%	11
To review the Commission's Strategic Plan	4.31%	5
Never Visited	0.86%	1

Total Respondents: 116

Q16 HAVE YOU USED THE COMMISSION'S SEARCHABLE DATABASE ON THE COMMISSION'S WEBSITE? (check one)

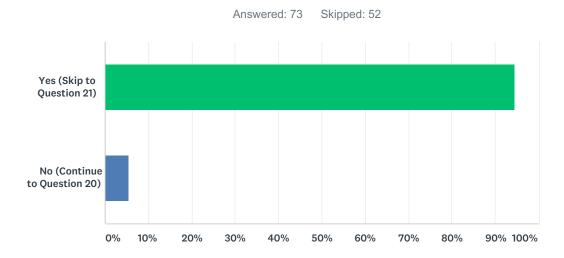


ANSWER CHOICES	RESPONSES
Yes (Continue to Questions 18 and 19)	63.79%
No (Skip to Question 20)	36.21% 42
TOTAL	116

Q17 ARE THERE OTHER AREAS YOU WOULD LIKE TO SEE ON THE COMMISSION'S WEBSITE? (Field limited to 100 characters)

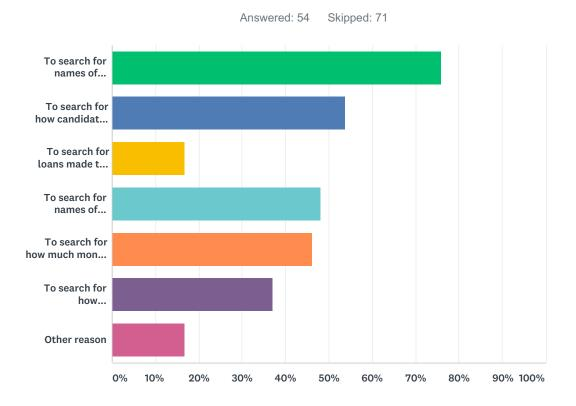
Answered: 3 Skipped: 122

Q18 IF SO, DID YOU FIND THE SEARCHABLE DATABASE HELPFUL? (check one)



ANSWER CHOICES	RESPONSES	
Yes (Skip to Question 21)	94.52%	69
No (Continue to Question 20)	5.48%	4
TOTAL		73

Q19 IF SO, WHAT DID YOU USE IT FOR? (check all that apply)

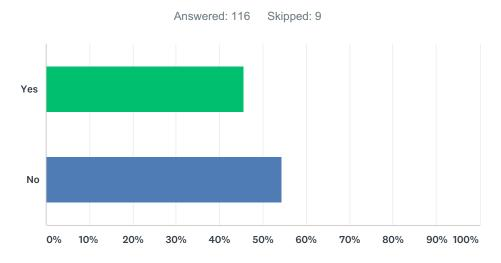


ANSWER CHOICES	RESPON	SES
To search for names of contributors who gave money to candidates and how much they gave	75.93%	41
To search for how candidates spent/expended their campaign funds	53.70%	29
To search for loans made to candidates and how much the loans were for	16.67%	9
To search for names of contributors who gave money to noncandidate committees including noncandidate committees making solely independent expenditures or Super PACs	48.15%	26
To search for how much money noncandidate committees gave to candidates	46.30%	25
To search for how noncandidate committees and Super PACs spent/expended their money	37.04%	20
Other reason	16.67%	9
Total Respondents: 54		

Q20 IF YOU DID NOT FIND THE SEARCHABLE DATABASE HELPFUL, PLEASE EXPLAIN WHY AND LET US KNOW WHAT YOU WOULD LIKE TO SEE: (Field limited to 100 characters)

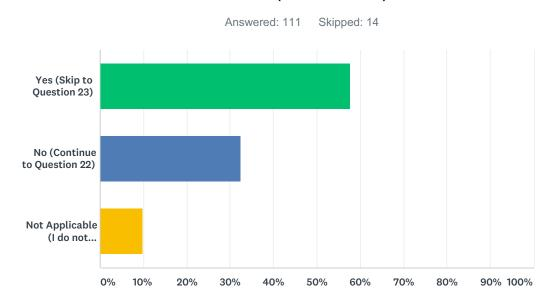
Answered: 8 Skipped: 117

Q21 HAVE YOU USED THE CANDIDATE OR NONCANDIDATE COMMITTEE DATA VISUALIZATION APP ON THE COMMISSION'S WEBSITE TO VIEW A CANDIDATE OR NONCANDIDATE COMMITTEE'S DATA? (check one)



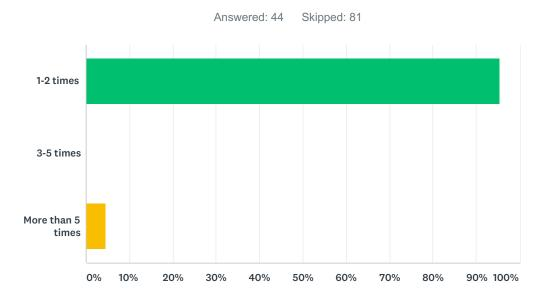
ANSWER CHOICES	RESPONSES	
Yes	45.69%	53
No	54.31%	63
TOTAL		116

Q22 AS A REGISTERED COMMITTEE WITH THE COMMISSION, HAVE YOU ALWAYS FILED YOUR DISCLOSURE REPORTS ON TIME? (check one)



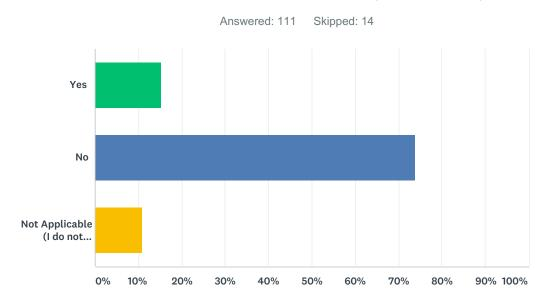
ANSWER CHOICES	RESPONSES	
Yes (Skip to Question 23)	57.66%	64
No (Continue to Question 22)	32.43%	36
Not Applicable (I do not belong to a Candidate or Noncandidate Committee)	9.91%	11
TOTAL		111

Q23 IF NOT, HOW MANY TIMES HAS YOUR COMMITTEE FILED LATE DISCLOSURE REPORTS? (check one)



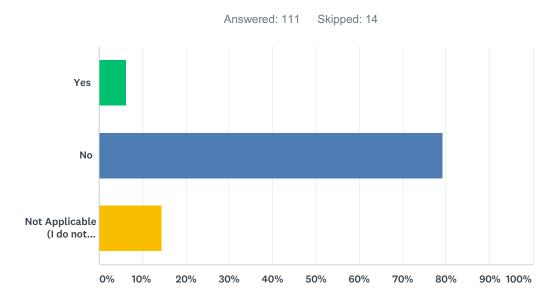
ANSWER CHOICES	RESPONSES	
1-2 times	95.45%	42
3-5 times	0.00%	0
More than 5 times	4.55%	2
TOTAL		44

Q24 AS A REGISTERED COMMITTEE WITH THE COMMISSION, HAVE YOU EVER ENTERED INTO A CONCILIATION AGREEMENT WITH THE COMMISSION? (check one)



ANSWER CHOICES	RESPONSES
Yes	15.32% 17
No	73.87% 82
Not Applicable (I do not belong to a Candidate or Noncandidate Committee)	10.81% 12
TOTAL	111

Q25 AS A REGISTERED COMMITTEE WITH THE COMMISSION, HAVE YOU EVER HAD AN ADMINISTRATIVE COMPLAINT FILED AGAINST YOU AND BROUGHT BEFORE THE COMMISSION? (check one)

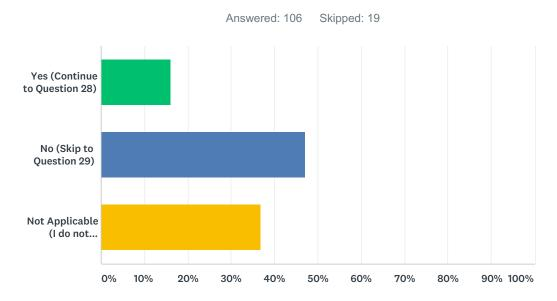


ANSWER CHOICES	RESPONSES	
Yes	6.31%	7
No	79.28%	88
Not Applicable (I do not belong to a Candidate or Noncandidate Committee)	14.41%	16
TOTAL		111

Q26 DO YOU HAVE ANY COMMENTS OR FEEDBACK CONCERNING THE COMMISSION'S ENFORCEMENT ACTION REGARDING THE LATE FILING OF REPORTS OR ANY OTHER MATTERS? (Field limited to 250 characters)

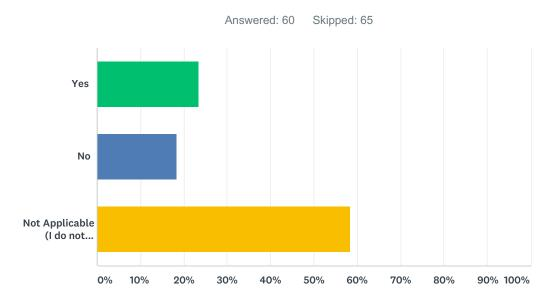
Answered: 17 Skipped: 108

Q27 AS A CANDIDATE COMMITTEE, HAVE YOU EVER QUALIFIED FOR AND RECEIVED PUBLIC FUNDING? (check one)



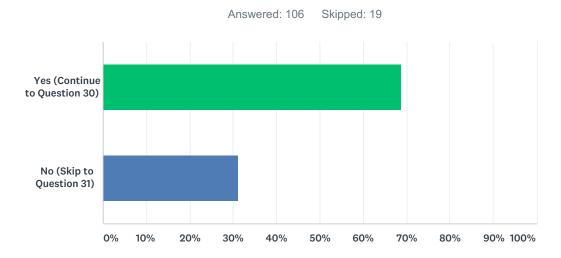
ANSWER CHOICES	RESPONSES
Yes (Continue to Question 28)	16.04% 17
No (Skip to Question 29)	47.17% 50
Not Applicable (I do not belong to a Candidate Committee)	36.79% 39
TOTAL	106

Q28 IF SO, DID YOUR COMMITTEE RECEIVE THE MAXIMUM AMOUNT PERMITTED FOR THE OFFICE THAT THE CANDIDATE WAS SEEKING? (check one)



ANSWER CHOICES	RESPONSES
Yes	23.33% 14
No	18.33% 11
Not Applicable (I do not belong to a Candidate Committee)	58.33% 35
TOTAL	60

Q29 DO YOU SUPPORT PUBLIC FUNDING FOR QUALIFIED CANDIDATES TO USE IN THEIR CAMPAIGNS? (check one)



ANSWER CHOICES	RESPONSES	
Yes (Continue to Question 30)	68.87%	73
No (Skip to Question 31)	31.13%	33
TOTAL		106

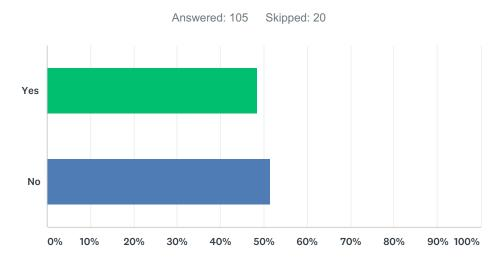
Q30 IF SO, WHY: (Field limited to 100 characters)

Answered: 38 Skipped: 87

Q31 IF NOT, WHY: (Field limited to 100 characters)

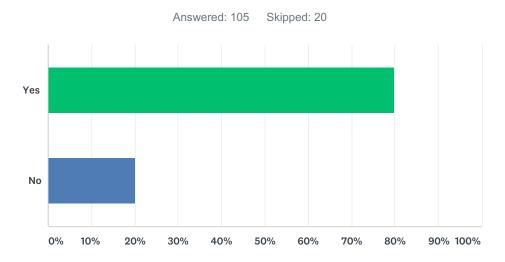
Answered: 15 Skipped: 110

Q32 HAVE YOU BEEN CHECKING OFF THE \$3 "YES" CHECKBOX ON YOUR STATE INCOME TAX FORM WHICH PERMITS \$3 FROM STATE GENERAL FUNDS (OR \$6 IF MARRIED AND FILING A JOINT RETURN) TO BE ALLOCATED TO THE HAWAII ELECTION CAMPAIGN FUND FOR THE PUBLIC FUNDING PROGRAM? (check one)



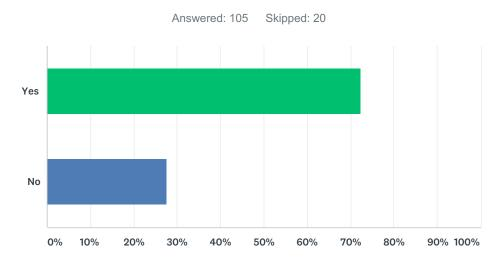
ANSWER CHOICES	RESPONSES	
Yes	48.57%	51
No	51.43%	54
TOTAL		105

Q33 DID YOU KNOW THAT CHECKING THE \$3 CHECK-OFF DOES NOT INCREASE YOUR TAX LIABILITY OR DECREASE YOUR REFUND? (check one)



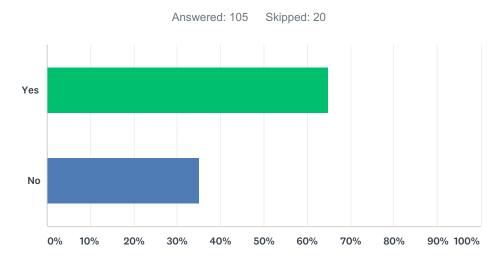
ANSWER CHOICES	RESPONSES	
Yes	80.00%	84
No	20.00%	21
TOTAL		105

Q34 WILL YOU PLEASE HELP US AND REMEMBER TO CHECK THE \$3 CHECK-OFF ON YOUR NEXT STATE INCOME TAX FORM? (check one)



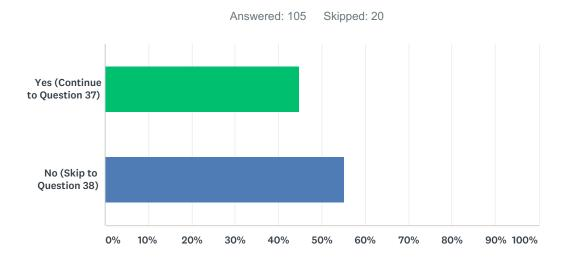
ANSWER CHOICES	RESPONSES	
Yes	72.38%	76
No	27.62%	29
TOTAL		105

Q35 WOULD YOU SUPPORT AN APPROPRIATION OF GENERAL FUNDS TO SEE THE PUBLIC FUNDING PROGRAM CONTINUE? (check one)



ANSWER CHOICES	RESPONSES	
Yes	64.76%	68
No	35.24%	37
TOTAL		105

Q36 ARE YOU CONCERNED ABOUT NONCANDIDATE COMMITTEES MAKING SOLELY INDEPENDENT EXPENDITURES (i.e., "Super PACS")? (check one)



ANSWER CHOICES	RESPONSES	
Yes (Continue to Question 37)	44.76%	47
No (Skip to Question 38)	55.24%	58
TOTAL		105

Q37 IF SO, PLEASE NOTE YOUR CONCERNS: (Field limited to 100 characters)

Answered: 28 Skipped: 97

Q38 PLEASE FEEL FREE TO PROVIDE ANY OTHER COMMENTS CONCERNING THE CAMPAIGN SPENDING COMMISSION: (Field limited to 500 characters)

Answered: 19 Skipped: 106